



Model 7104A Accelerometer

IEPE Accelerometer Wide Bandwidth to >10kHz 10-32 Side Connector Stud Mount, Hermetic

The Model 7104A is a high

performance IEPE accelerometer available in ±50g to ±500g dynamic ranges. The stud mounted accelerometer features a welded hermetic construction with a side mount connector. The model 7104A incorporates stable piezo-ceramic crystals in annular shear mode which provide a flat frequency response up to >10kHz. The standard operating temperature range extends from -55°C to +125°C.

FEATURES

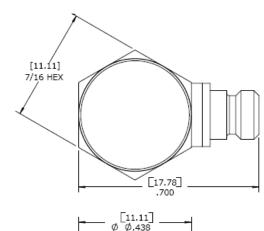
- ±50g to ±500g Dynamic Range
- Wide bandwidth up to >10kHz
- Welded Construction
- Hermetically Sealed
- Annular Shear Mode
- Stable Temperature Response
- **TEDS Option**

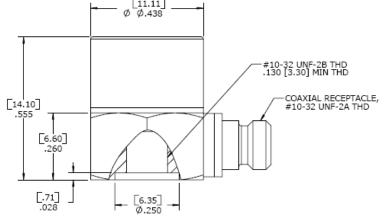
APPLICATIONS

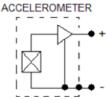
- Vibration & Shock Monitoring
- Laboratory Testing
- Modal Applications
- **High Frequency Applications**
- General Purpose Usage



dimensions













Model 7104A Accelerometer

performance specifications

All values are typical at +24°C, 100Hz and 4mA excitation unless otherwise stated. Measurement Specialties reserves the right to update and change these specifications without notice. Standard product parameters are described in PSC-1003 for Plug & Play AC Accelerometers.

Parameters				
DYNAMIC				Notes
Range (g)	±50	±100	±500	
Sensitivity (mV/g)	100	50	10	±10%
Frequency Response (Hz)	1-6000	1-6000	1-8000	±5%
Frequency Response (Hz)	0.5-10000	0.5-10000	0.5-10000	±1dB
Natural Frequency (Hz)	>50000	>50000	>50000	
Non-Linearity (%FSO)	±1	±1	±1	
Transverse Sensitivity (%)	<5	<5	<5	
Shock Limit (g)	5000	5000	5000	
ELECTRICAL				
Compliance Voltage (Vdc)	18 to 30	18 to 30	18 to 30	
Excitation Current (mA) ¹	2 to 10	2 to 10	2 to 10	See Note 1
Bias Voltage (Vdc)	8 to 12	8 to 12	8 to 12	Room Temperature
Bias Voltage (Vdc)	6 to 13	6 to 13	6 to 13	-55 to +125°C
Output Impedance (Ω)	<100	<100	<100	
Full Scale Output Voltage (V)	±5	±5	±5	
Residual Noise (g RMS)	0.0004	0.0005	0.0008	Broadband 1Hz to 10kHz
Discharge Time Constant (sec)	0.8 to 1.2			

ENVIRONMENTAL

Temperature Response (%)

See Typical Temperature Response Curve

Operating Temperature (°C)

See Typical Temperature Response Curve

-55 to +125

Case Grounded

Storage Temperature (°C) -55 to +125 Humidity Hermetically Sealed

PHYSICAL

Grounding

Sensing Element Ceramic (shear mode)
Case Material Stainless Steel

Electrical Connector 10-32 Coaxial Receptacle

Weight (grams) 8.

Mounting #10-32 to #10-32 Mounting Stud (included)

Mounting Torque 18 lb-in (2.0 N-m)

¹ Maximum 4mA at +125°C

Calibration supplied: CS-FREQ-0100 NIST Traceable Amplitude Calibration from 20Hz to ±1dB Frequency Response Limit

Supplied accessories: AC-D02298 10-32 to 10-32 mounting stud

Optional accessories: 310-XXX Cable Assembly, 10-32 to 10-32 (XXX designates length in inches, 10ft standard)

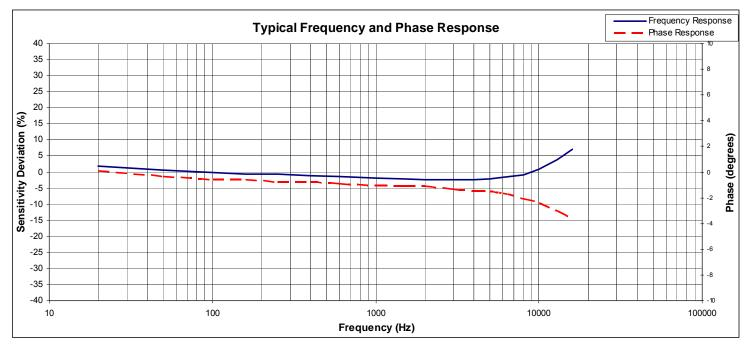
314-XXX Cable Assembly, 10-32 to BNC (XXX designates length in inches, 10ft standard)

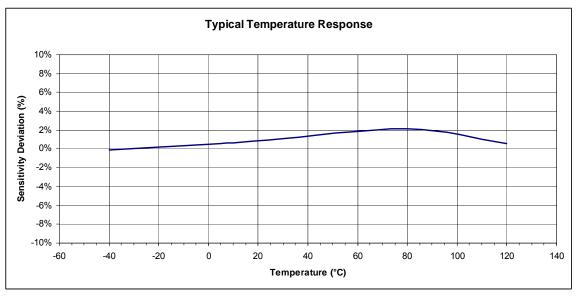
AC-A03470 Adhesive Mounting Adaptor AC-A03471 Magnetic Mounting Adaptor



Model 7104A Accelerometer

performance specifications





ordering info

PART NUMBERING Model Number+Range

7104AT-GGGG

I _____ Range (0050 is 50g)
I_____ TEDS compliant to IEEE 1451.4 when 'T' option is included

Example: 7104A-0050

Model 7104A, 50g